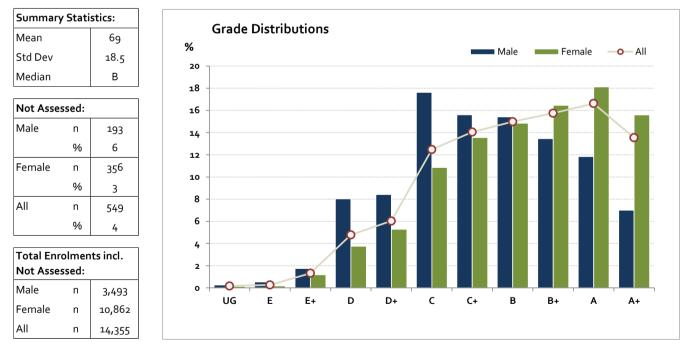


Health and Human Development

Graded Assessment 1 COURSEWORK UNIT 3

2014

Table of G	Grade 🛛	Distributio	ns: male, f	emale and	all studen	ts assesse	b						
Grade		UG	E	E+	D	D+	с	C+	В	B+	A	A+	Total
Male	n	9	18	58	265	278	582	515	509	444	391	231	3,300
	%	ο	1	2	8	8	18	16	15	13	12	7	100
Female	n	15	19	125	395	555	1,141	1,424	1,560	1,730	1,904	1,638	10,506
	%	0	о	1	4	5	11	14	15	16	18	16	100
All	n	24	37	183	660	833	1,723	1,939	2,069	2,174	2,295	1,869	13,806
	%	0	о	1	5	6	12	14	15	16	17	14	100
Cumul	n	24	61	244	904	1,737	3,460	5,399	7,468	9,642	11,937	13,806	
	%	0	о	2	7	13	25	39	54	70	86	100	
Score Ra	nges	0-7	8-13	14-28	29-41	42-47	48-55	56-63	64-71	72-80	81-91	92-100	Max 100



The Victorian Curriculum and Assessment Authority provides high quality curriculum, assessment and reporting that enables individual lifelong learning.



© Victorian Curriculum and Assessment Authority, 2015

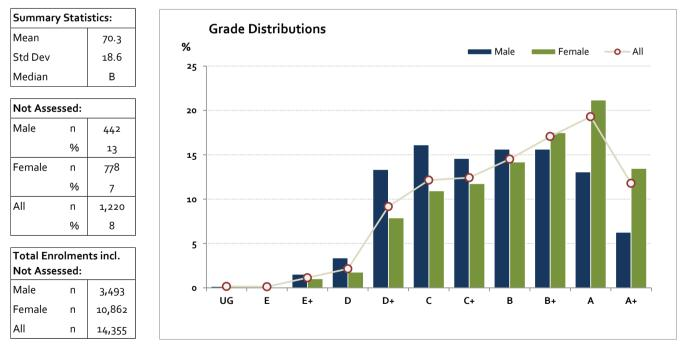


Health and Human Development

Graded Assessment 2 COURSEWORK UNIT 4

2014

Table of G	Grade 🛛	Distributio	ns: male, f	emale and	all studen	ts assessed	d						
Grade		UG	E	E+	D	D+	С	C+	В	B+	A	A+	Total
Male	n	5	8	47	103	407	492	445	477	477	399	191	3,051
	%	о	о	2	3	13	16	15	16	16	13	6	100
Female	n	17	10	104	180	796	1,104	1,186	1,430	1,764	2,135	1,358	10,084
	%	о	о	1	2	8	11	12	14	17	21	13	100
All	n	22	18	151	283	1,203	1,596	1,631	1,907	2,241	2,534	1,549	13,135
	%	о	о	1	2	9	12	12	15	17	19	12	100
Cumul	n	22	40	191	474	1,677	3,273	4,904	6,811	9,052	11,586	13,135	
	%	о	о	1	4	13	25	37	52	69	88	100	
Score Ra	nges	0-7	8-12	13-29	30-37	38-48	49-56	57-63	64-71	72-81	82-94	95-100	Max 100



The Victorian Curriculum and Assessment Authority provides high quality curriculum, assessment and reporting that enables individual lifelong learning.



© Victorian Curriculum and Assessment Authority, 2015

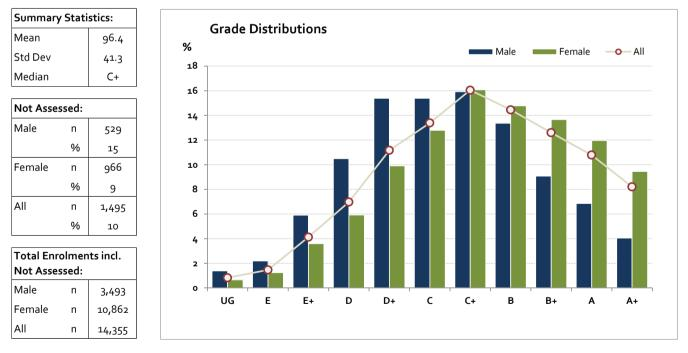


Health and Human Development

Graded Assessment 3 WRITTEN EXAMINATION

2014

Table of G	Grade D	Distributio	ns: male, f	emale and	all studen	ts assesse	ł						
Grade		UG	E	E+	D	D+	С	C+	В	B+	Α	A+	Total
Male	n	41	65	175	311	456	456	472	396	269	203	120	2,964
	%	1	2	6	10	15	15	16	13	9	7	4	100
Female	n	65	123	355	585	980	1,266	1,591	1,462	1,351	1,183	935	9,896
	%	1	1	4	6	10	13	16	15	14	12	9	100
All	n	106	188	530	896	1,436	1,722	2,063	1,858	1,620	1,386	1,055	12,860
	%	1	1	4	7	11	13	16	14	13	11	8	100
Cumul	n	106	294	824	1,720	3,156	4,878	6,941	8,799	10,419	11,805	12,860	
	%	1	2	6	13	25	38	54	68	81	92	100	
Score Rai	nges	0-14	15-21	22-33	34-47	48-63	64-80	81-100	101-119	120-137	138-156	157-200	Max 200



The Victorian Curriculum and Assessment Authority provides high quality curriculum, assessment and reporting that enables individual lifelong learning.



© Victorian Curriculum and Assessment Authority, 2015