VICTORIAN CURRICULUM AND ASSESSMENT AUTHORITY

41 St Andrews Place
East Melbourne
Victoria 3002 Australia

TELEPHONE +61 3 9651 4300
FACSIMILE +61 3 9651 4324
EMAIL vcaa@edumail.vic.gov.au
WEB www.vcaa.vic.edu.au
ABN 82 628 957 617

Psychology

Graded Assessment 1
WRITTEN EXAMINATION 1
2008

Table of Grade Distributions: male, female and all students assessed

GRADE		UG	E	E+	D	D+	C	C+	B	B+	A	A+	Total
Male	n	7	38	160	369	447	536	628	563	506	430	373	4057
	%	0	1	4	9	11	13	15	14	12	11	9	100
Female	n	15	200	414	986	1252	1429	1633	1508	1433	1294	1223	11387
	%	0	2	4	9	11	13	14	13	13	11	11	100
All	n	22	238	574	1355	1699	1965	2261	2071	1939	1724	1596	15444
	%	0	2	4	9	11	13	15	13	13	11	10	100
Cumul	n	22	260	834	2189	3888	5853	8114	10185	12124	13848	15444	
	%	0	2	5	14	25	38	53	66	79	90	100	
Score Ranges		0-29	30-49	50-67	68-89	90-106	107-121	122-135	136-146	147-155	156-163	164-180	Max 180

Summary Statistics:	
Mean	127.2
Std. dev.	31.8
Median	C+
Not Assessed:	
Male n	171
%	4
Female n	416
%	4
All n	587
%	4
Total Enrolments inc Not Assessed:	
Male n	4228
Female n	11803
All n	16031

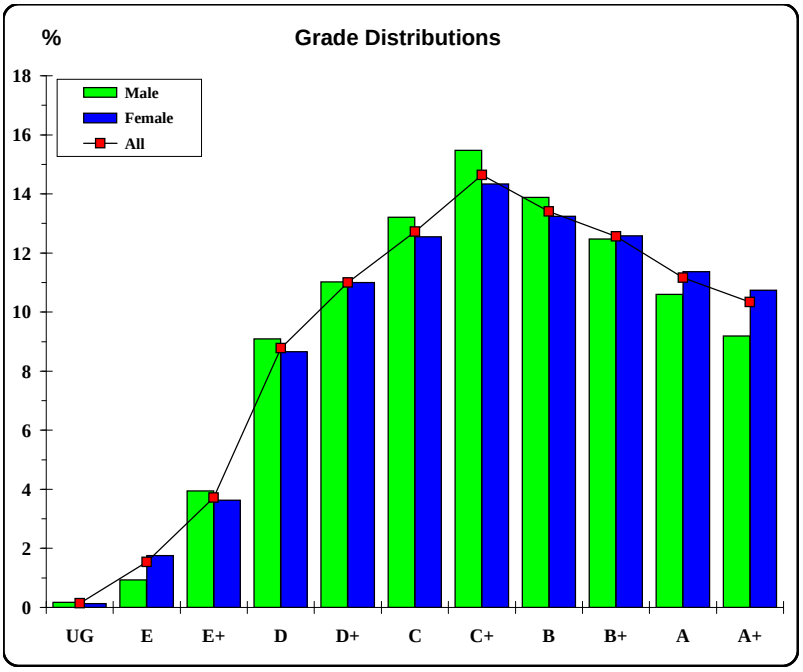

The VCAA provides curriculum and assessment for Prep to Year 12. The VCAA is a statutory body directly responsible to the Minister for Education and serves government and non-government schools.

Victoria
The Place To Be

VICTORIAN CURRICULUM AND ASSESSMENT AUTHORITY

41 St Andrews Place
East Melbourne
Victoria 3002 Australia

TELEPHONE +61 3 9651 4300
FACSIMILE +61 3 9651 4324
EMAIL vcaa@edumail.vic.gov.au
WEB www.vcaa.vic.edu.au
ABN 82 628 957 617

Psychology

Graded Assessment 2
COURSEWORK UNIT 3/4
2008

Table of Grade Distributions: male, female and all students assessed

GRADE		UG	E	E+	D	D+	C	C+	B	B+	A	A+	Total
Male	n	8	9	30	80	242	344	558	629	823	773	648	4144
	%	0	0	1	2	6	8	13	15	20	19	16	100
Female	n	28	36	48	184	523	792	1397	1697	2226	2453	2227	11611
	%	0	0	0	2	5	7	12	15	19	21	19	100
All	n	36	45	78	264	765	1136	1955	2326	3049	3226	2875	15755
	%	0	0	0	2	5	7	12	15	19	20	18	100
Cumul	n	36	81	159	423	1188	2324	4279	6605	9654	12880	15755	
	%	0	1	1	3	8	15	27	42	61	82	100	
Score Ranges		0-10	11-14	15-24	25-49	50-87	88-109	110-130	131-147	148-164	165-179	180-200	Max 200

Summary Statistics:	
Mean	146.6
Std. dev.	36.8
Median	B+
Not Assessed:	
Male n	84
%	2
Female n	192
%	2
All n	276
%	2
Total Enrolments inc Not Assessed:	
Male n	4228
Female n	11803
All n	16031

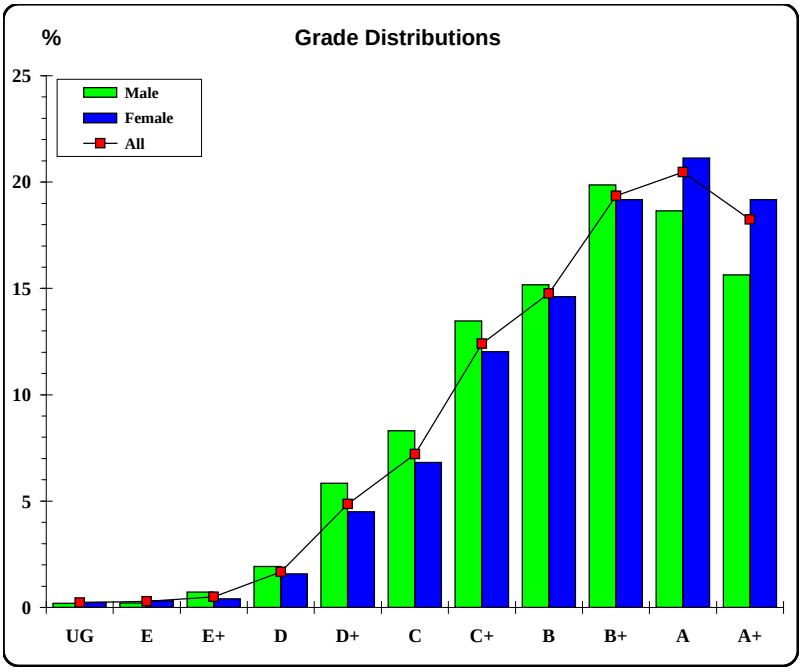

The VCAA provides curriculum and assessment for Prep to Year 12. The VCAA is a statutory body directly responsible to the Minister for Education and serves government and non-government schools.

Victoria
The Place To Be

VICTORIAN CURRICULUM AND ASSESSMENT AUTHORITY

41 St Andrews Place
East Melbourne
Victoria 3002 Australia

TELEPHONE +61 3 9651 4300
FACSIMILE +61 3 9651 4324
EMAIL vcaa@edumail.vic.gov.au
WEB www.vcaa.vic.edu.au
ABN 82 628 957 617

Psychology

Graded Assessment 3
WRITTEN EXAMINATION 2
2008

Table of Grade Distributions: male, female and all students assessed

GRADE		UG	E	E+	D	D+	C	C+	B	B+	A	A+	Total
Male	n	0	109	118	294	441	524	606	562	476	430	353	3913
	%	0	3	3	8	11	13	15	14	12	11	9	100
Female	n	2	257	319	817	1096	1338	1642	1586	1450	1346	1177	11030
	%	0	2	3	7	10	12	15	14	13	12	11	100
All	n	2	366	437	1111	1537	1862	2248	2148	1926	1776	1530	14943
	%	0	2	3	7	10	12	15	14	13	12	10	100
Cumul	n	2	368	805	1916	3453	5315	7563	9711	11637	13413	14943	
	%	0	2	5	13	23	36	51	65	78	90	100	
Score Ranges		0-8	9-52	53-65	66-85	86-103	104-119	120-134	135-145	146-154	155-162	163-180	Max 180

Summary Statistics:	
Mean	126.8
Std. dev.	32.1
Median	C+
Not Assessed:	
Male n	315
%	7
Female n	773
%	7
All n	1088
%	7
Total Enrolments inc Not Assessed:	
Male n	4228
Female n	11803
All n	16031

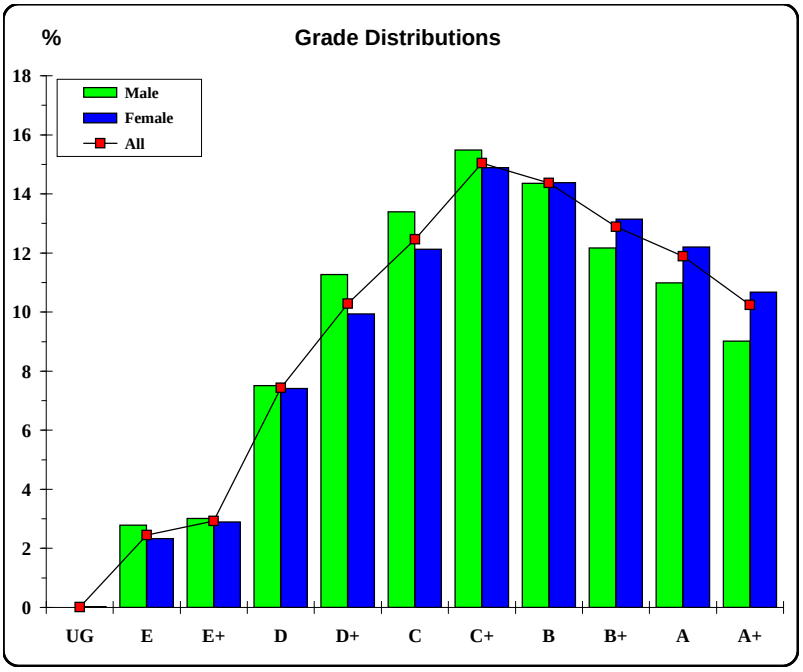

The VCAA provides curriculum and assessment for Prep to Year 12. The VCAA is a statutory body directly responsible to the Minister for Education and serves government and non-government schools.

Victoria
The Place To Be