

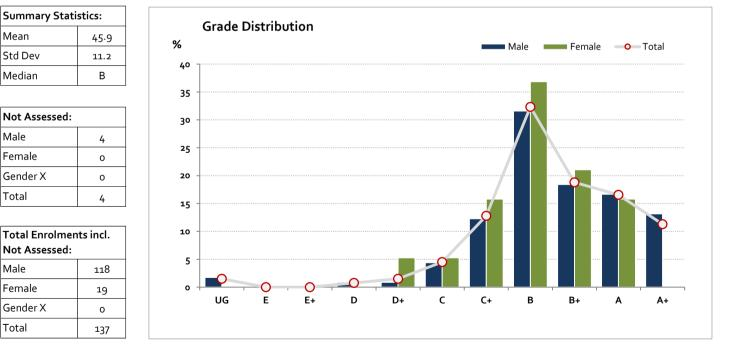
Algorithmics (HESS)

Graded Assessment 1 SCHOOL-ASSESSED TASK

2022

			n by denae											
Grade		UG	Е	E+	D	D+	С	C+	В	B+	Α	A+	NR	Total
Male	n	2	0	0	1	1	5	14	36	21	19	15	0	114
	%	1.8	0.0	0.0	0.9	0.9	4.4	12.3	31.6	18.4	16.7	13.2	0.0	100.0
Female	n	0	0	о	0	1	1	3	7	4	3	0	0	19
	%	0.0	0.0	0.0	0.0	5.3	5.3	15.8	36.8	21.1	15.8	0.0	0.0	100.0
Gender X	n	0	0	0	0	о	0	0	0	0	0	0	0	0
	%	0.0	0.0	0.0	0.0	0.0	0.0	0.0	0.0	0.0	0.0	0.0	0.0	0.0
Total	n	2	0	0	1	2	6	17	43	25	22	15	0	133
	%	1.5	0.0	0.0	o.8	1.5	4.5	12.8	32.3	18.8	16.5	11.3	0.0	100.0
Score Ran	ges	0-5	6-11	12-17	18-20	21-21	22-30	31-37	38-48	49-53	54-58	59-60	N/A	Max 6o

For privacy reasons, a gender with less than 5 students assessed has been assigned to the category of NR (Not Reported).



Gender X data are not shown in the graph due to either (i) numbers are too low for a graph to be meaningful or (ii) there are no data.



© Victorian Curriculum and Assessment Authority, 2022



Algorithmics (HESS)

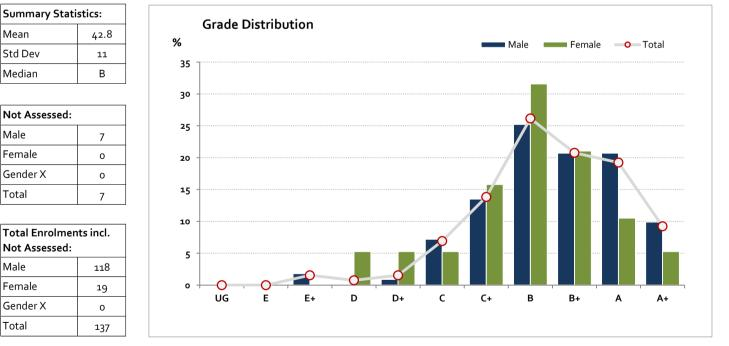
Graded Assessment 2 SCHOOL-ASSESSED TASK

2022

Table of Grade I	Distribution	n by Gende	er

Grade		UG	Е	E+	D	D+	С	C+	В	B+	Α	A+	NR	Total
Male	n	0	0	2	0	1	8	15	28	23	23	11	0	111
	%	0.0	0.0	1.8	0.0	0.9	7.2	13.5	25.2	20.7	20.7	9.9	0.0	100.0
Female	n	0	0	0	1	1	1	3	6	4	2	1	0	19
	%	0.0	0.0	0.0	5.3	5.3	5.3	15.8	31.6	21.1	10.5	5.3	0.0	100.0
Gender X	n	0	0	о	0	0	0	0	о	0	0	0	0	0
	%	0.0	0.0	0.0	0.0	0.0	0.0	0.0	0.0	0.0	0.0	0.0	0.0	0.0
Total	n	0	0	2	1	2	9	18	34	27	25	12	0	130
	%	0.0	0.0	1.5	0.8	1.5	6.9	13.8	26.2	20.8	19.2	9.2	0.0	100.0
Score Ran	iges	0-2	3-5	6-11	12-17	18-23	24-27	28-35	36-44	45-50	51-57	58-60	N/A	Max 6o

For privacy reasons, a gender with less than 5 students assessed has been assigned to the category of NR (Not Reported).



Gender X data are not shown in the graph due to either (i) numbers are too low for a graph to be meaningful or (ii) there are no data.



© Victorian Curriculum and Assessment Authority, 2022



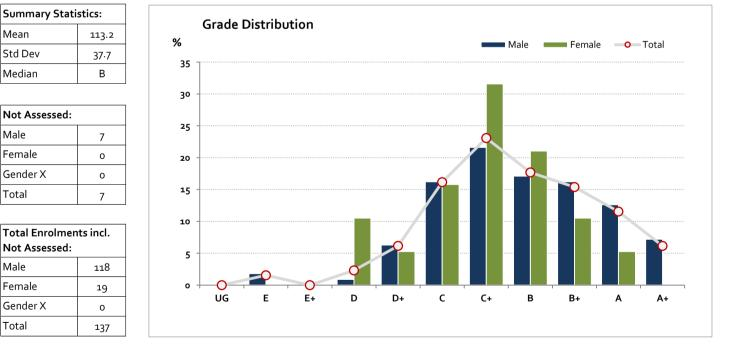
Algorithmics (HESS)

Graded Assessment 3 WRITTEN EXAMINATION

2022

Grade		UG	E	E+	D	D+	С	C+	В	B+	Α	A+	NR	Total
Male	n	0	2	0	1	7	18	24	19	18	14	8	0	111
	%	0.0	1.8	0.0	0.9	6.3	16.2	21.6	17.1	16.2	12.6	7.2	0.0	100.0
Female	n	0	0	0	2	1	3	6	4	2	1	0	0	19
	%	0.0	0.0	0.0	10.5	5.3	15.8	31.6	21.1	10.5	5-3	0.0	0.0	100.0
Gender X	n	0	0	0	0	о	0	0	о	0	0	0	0	0
	%	0.0	0.0	0.0	0.0	0.0	0.0	0.0	0.0	0.0	0.0	0.0	0.0	0.0
Total	n	0	2	0	3	8	21	30	23	20	15	8	0	130
	%	0.0	1.5	0.0	2.3	6.2	16.2	23.1	17.7	15.4	11.5	6.2	0.0	100.0
Score Ran	ges	0-15	16-24	25-29	30-37	38-60	61-87	88-118	119-131	132-151	152-168	169-200	N/A	Max 200

For privacy reasons, a gender with less than 5 students assessed has been assigned to the category of NR (Not Reported).



Gender X data are not shown in the graph due to either (i) numbers are too low for a graph to be meaningful or (ii) there are no data.



© Victorian Curriculum and Assessment Authority, 2022