

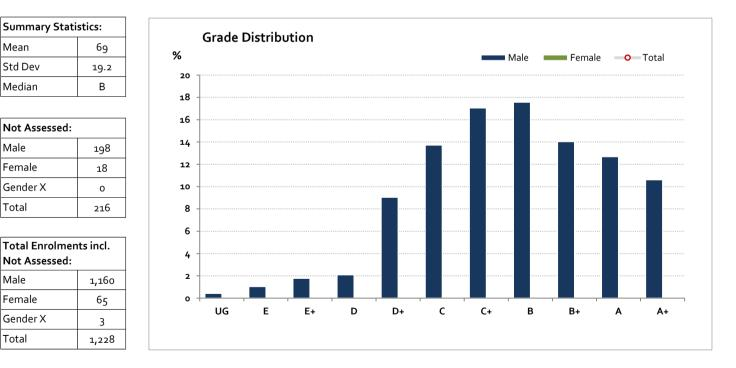
Systems Engineering

Graded Assessment 1 COURSEWORK UNIT 3/4

2022

Tuble of G														
Grade		UG	E	E+	D	D+	с	C+	В	B+	Α	A+	NR	Total
Male	n	4	10	17	20	87	132	164	169	135	122	102	0	962
	%	0.4	1.0	1.8	2.1	9.0	13.7	17.0	17.6	14.0	12.7	10.6	0.0	100.0
Female	n	1	1	0	0	1	11	5	9	5	8	6	0	47
	%	2.1	2.1	0.0	0.0	2.1	23.4	10.6	19.1	10.6	17.0	12.8	0.0	100.0
Gender X	n	0	0	0	0	0	0	0	0	0	0	0	3	3
	%	0.0	0.0	0.0	0.0	0.0	0.0	0.0	0.0	0.0	0.0	0.0	100.0	100.0
Total	n	5	11	17	20	88	143	169	178	140	130	108	3	1,012
	%	0.5	1.1	1.7	2.0	8.7	14.1	16.7	17.6	13.8	12.8	10.7	0.3	100.0
Score Ran	ges	0-9	10-18	19-24	25-37	38-50	51-58	59-66	67-76	77-84	85-93	94-100	N/A	Max 100

For privacy reasons, a gender with less than 5 students assessed has been assigned to the category of NR (Not Reported).



Female/Gender X numbers are too low for a graph to be meaningful



© Victorian Curriculum and Assessment Authority, 2022



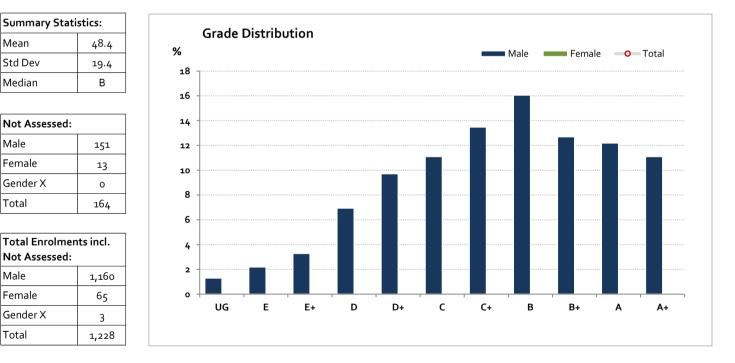
Systems Engineering

Graded Assessment 2 SCHOOL-ASSESSED TASK

2022

Grade		UG	E	E+	D	D+	С	C+	В	B+	Α	A+	NR	Total
Male	n	13	22	33	70	98	112	136	162	128	123	112	0	1,009
	%	1.3	2.2	3.3	6.9	9.7	11.1	13.5	16.1	12.7	12.2	11.1	0.0	100.0
Female	n	0	0	4	4	3	10	5	7	5	10	4	0	52
	%	0.0	0.0	7.7	7.7	5.8	19.2	9.6	13.5	9.6	19.2	7.7	0.0	100.0
Gender X	n	0	0	0	0	о	0	0	0	0	о	0	3	3
	%	0.0	0.0	0.0	0.0	0.0	0.0	0.0	0.0	0.0	0.0	0.0	100.0	100.0
Total	n	13	22	37	74	101	122	141	169	133	133	116	3	1,064
	%	1.2	2.1	3.5	7.0	9.5	11.5	13.3	15.9	12.5	12.5	10.9	0.3	100.0
Score Ran	iges	0-3	4-8	9-17	18-26	27-34	35-40	41-47	48-56	57-64	65-74	75-80	N/A	Max 8o

For privacy reasons, a gender with less than 5 students assessed has been assigned to the category of NR (Not Reported).



Female/Gender X numbers are too low for a graph to be meaningful



© Victorian Curriculum and Assessment Authority, 2022



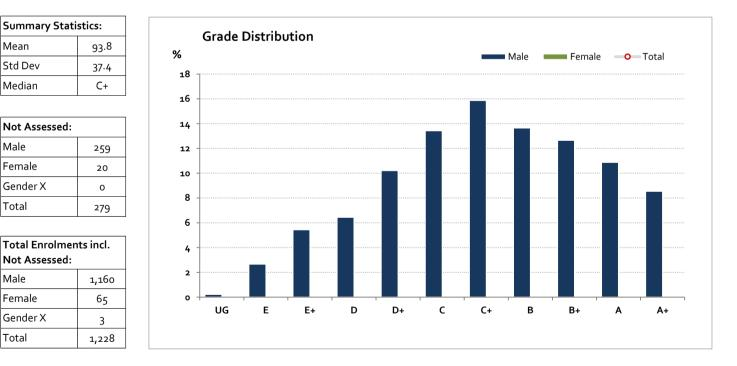
Systems Engineering

Graded Assessment 3 WRITTEN EXAMINATION

2022

Table of Glade Distribution by Genael														
Grade		UG	E	E+	D	D+	С	C+	В	B+	Α	A+	NR	Total
Male	n	2	24	49	58	92	121	143	123	114	98	77	0	901
	%	0.2	2.7	5.4	6.4	10.2	13.4	15.9	13.7	12.7	10.9	8.5	0.0	100.0
Female	n	1	2	0	6	7	7	10	5	2	4	1	0	45
	%	2.2	4.4	0.0	13.3	15.6	15.6	22.2	11.1	4.4	8.9	2.2	0.0	100.0
Gender X	n	0	0	0	0	0	0	0	0	0	0	0	3	3
	%	0.0	0.0	0.0	0.0	0.0	0.0	0.0	0.0	0.0	0.0	0.0	100.0	100.0
Total	n	3	26	49	64	99	128	153	128	116	102	78	3	949
	%	0.3	2.7	5.2	6.7	10.4	13.5	16.1	13.5	12.2	10.7	8.2	0.3	100.0
Score Ran	iges	0-19	20-35	36-44	45-53	54-64	65-77	78-95	96-113	114-130	131-152	153-200	N/A	Max 200

For privacy reasons, a gender with less than 5 students assessed has been assigned to the category of NR (Not Reported).



Female/Gender X numbers are too low for a graph to be meaningful



© Victorian Curriculum and Assessment Authority, 2022