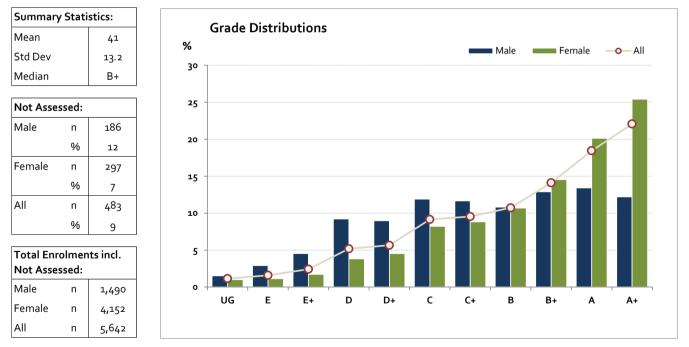


Studio Arts

Graded Assessment 1 SCHOOL-ASSESSED TASK 1

2016

Grade		UG	E	E+	D	D+	С	C+	В	B+	A	A+	Total
Male	n	20	38	59	120	117	155	152	141	168	175	159	1,304
	%	1.5	2.9	4.5	9.2	9.0	11.9	11.7	10.8	12.9	13.4	12.2	100.0
Female	n	39	44	66	147	175	317	340	412	560	776	979	3,855
	%	1.0	1.1	1.7	3.8	4.5	8.2	8.8	10.7	14.5	20.1	25.4	100.0
All	n	59	82	125	267	292	472	492	553	728	951	1,138	5,159
	%	1.1	1.6	2.4	5.2	5.7	9.1	9.5	10.7	14.1	18.4	22.1	100.0
Cumul	n	59	141	266	533	825	1,297	1,789	2,342	3,070	4,021	5,159	
	%	1.1	2.7	5.2	10.3	16.0	25.1	34.7	45.4	59.5	77.9	100.0	
Score Rai	nges	0-5	6-12	13-17	18-23	24-27	28-32	33-36	37-40	41-45	46-52	53-60	Max 6o



The Victorian Curriculum and Assessment Authority provides high quality curriculum, assessment and reporting that enables individual lifelong learning.



© Victorian Curriculum and Assessment Authority, 2017

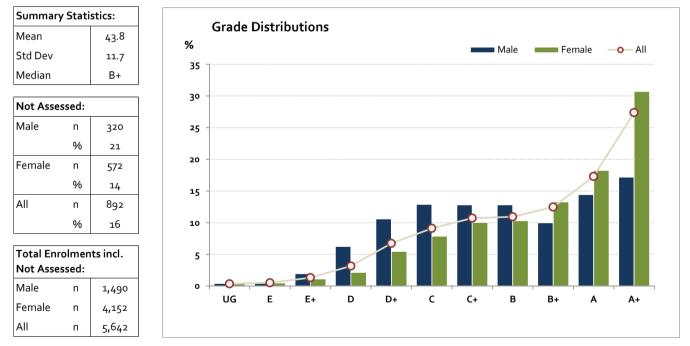


Studio Arts

Graded Assessment 2 SCHOOL-ASSESSED TASK 2

2016

Grade		UG	E	E+	D	D+	C	C+	В	B+	A	A+	Total
Male	n	5	7	23	73	124	151	150	150	117	169	201	1,170
	%	0.4	0.6	2.0	6.2	10.6	12.9	12.8	12.8	10.0	14.4	17.2	100.0
Female	n	12	18	40	77	196	282	359	369	475	653	1,099	3,580
	%	0.3	0.5	1.1	2.2	5.5	7.9	10.0	10.3	13.3	18.2	30.7	100.0
All	n	17	25	63	150	320	433	509	519	592	822	1,300	4,750
	%	0.4	0.5	1.3	3.2	6.7	9.1	10.7	10.9	12.5	17.3	27.4	100.0
Cumul	n	17	42	105	255	575	1,008	1,517	2,036	2,628	3,450	4,750	
	%	0.4	0.9	2.2	5.4	12.1	21.2	31.9	42.9	55-3	72.6	100.0	
Score Ra	nges	0-5	6-12	13-17	18-23	24-29	30-34	35-38	39-42	43-46	47-52	53-60	Max 6o



The Victorian Curriculum and Assessment Authority provides high quality curriculum, assessment and reporting that enables individual lifelong learning.



© Victorian Curriculum and Assessment Authority, 2017

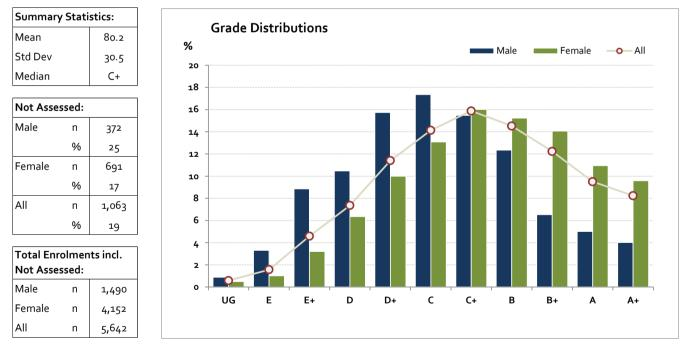


Studio Arts

Graded Assessment 3 WRITTEN EXAMINATION

2016

Table of G	Grade D	Distributio	ns: male, f	emale and	all studen	ts assessed	d						
Grade		UG	E	E+	D	D+	с	C+	В	B+	A	A+	Total
Male	n	10	37	99	117	176	194	173	138	73	56	45	1,118
	%	0.9	3.3	8.9	10.5	15.7	17.4	15.5	12.3	6.5	5.0	4.0	100.0
Female	n	17	35	111	220	346	453	554	527	487	379	332	3,461
	%	0.5	1.0	3.2	6.4	10.0	13.1	16.0	15.2	14.1	11.0	9.6	100.0
All	n	27	72	210	337	522	647	727	665	560	435	377	4,579
	%	o.6	1.6	4.6	7.4	11.4	14.1	15.9	14.5	12.2	9.5	8.2	100.0
Cumul	n	27	99	309	646	1,168	1,815	2,542	3,207	3,767	4,202	4,579	
	%	o.6	2.2	6.7	14.1	25.5	39.6	55-5	70.0	82.3	91.8	100.0	
Score Ra	nges	0-8	9-18	19-32	33-45	46-59	60-72	73-85	86-97	98-110	111-123	124-150	Max 150



The Victorian Curriculum and Assessment Authority provides high quality curriculum, assessment and reporting that enables individual lifelong learning.



© Victorian Curriculum and Assessment Authority, 2017