

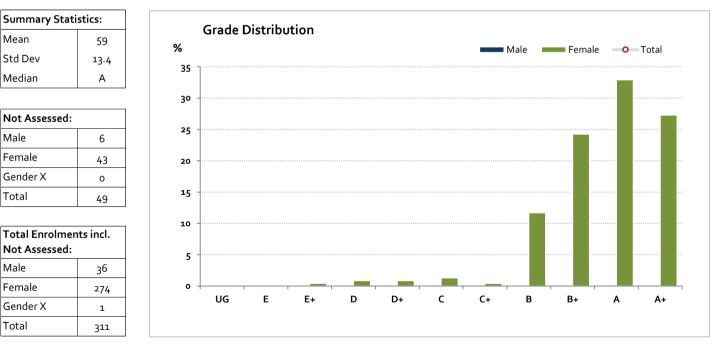
Dance (VCE VET)

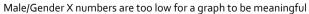
Graded Assessment 1 COURSEWORK

2019

Table of G	rade 🛛	Distributio	n by Gend	er										
Grade		UG	E	E+	D	D+	с	C+	В	B+	A	A+	NR	Total
Male	n	0	0	0	0	1	0	0	4	8	8	9	0	30
	%	0.0	0.0	0.0	0.0	3.3	0.0	0.0	13.3	26.7	26.7	30.0	0.0	100.0
Female	n	0	0	1	2	2	3	1	27	56	76	63	0	231
	%	0.0	0.0	0.4	0.9	0.9	1.3	0.4	11.7	24.2	32.9	27.3	0.0	100.0
Gender X	n	0	0	0	0	0	0	0	0	0	0	0	1	1
	%	0.0	0.0	0.0	0.0	0.0	0.0	0.0	0.0	0.0	0.0	0.0	100.0	100.0
Total	n	0	0	1	2	3	3	1	31	64	84	72	1	262
	%	0.0	0.0	0.4	o.8	1.1	1.1	0.4	11.8	24.4	32.1	27.5	0.4	100.0
Score Ran	ges	0-7	8-14	15-21	22-24	25-27	28-30	31-33	34-46	47-55	56-70	71-75	N/A	Max 75

For privacy reasons, a gender with less than 5 students assessed has been assigned to the category of NR (Not Reported).







© Victorian Curriculum and Assessment Authority, 2020



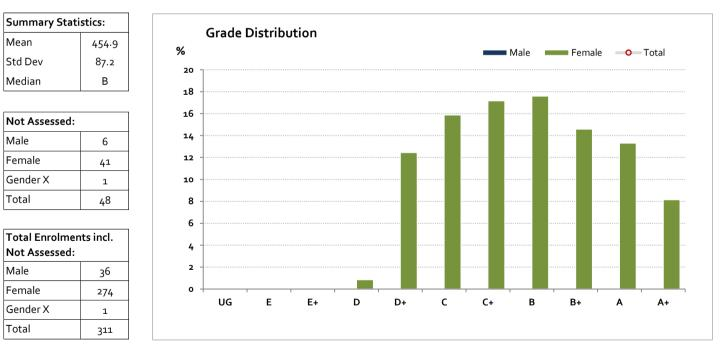
Dance (VCE VET)

Graded Assessment 2 PERFORMANCE EXAMINATION

2019

Grade		UG	E	E+	D	D+	с	C+	В	B+	Α	A+	NR	Total
Male	n	0	0	0	0	3	5	6	4	3	2	7	0	30
	%	0.0	0.0	0.0	0.0	10.0	16.7	20.0	13.3	10.0	6.7	23.3	0.0	100.0
Female	n	0	0	0	2	29	37	40	41	34	31	19	0	233
	%	0.0	0.0	0.0	0.9	12.4	15.9	17.2	17.6	14.6	13.3	8.2	0.0	100.0
Gender X	n	0	0	0	0	0	0	0	0	0	0	0	0	0
	%	0.0	0.0	0.0	0.0	0.0	0.0	0.0	0.0	0.0	0.0	0.0	0.0	0.0
Total	n	0	0	0	2	32	42	46	45	37	33	26	0	263
	%	0.0	0.0	0.0	o.8	12.2	16.0	17.5	17.1	14.1	12.5	9.9	0.0	100.0
Score Ran	ges	0-59	60-119	120-179	180-239	240-358	359-397	398-446	447-496	497-531	532-581	582-600	N/A	Max 6oo

For privacy reasons, a gender with less than 5 students assessed has been assigned to the category of NR (Not Reported).







© Victorian Curriculum and Assessment Authority, 2020